

22-23 Climate Survey for Campus-based Staff

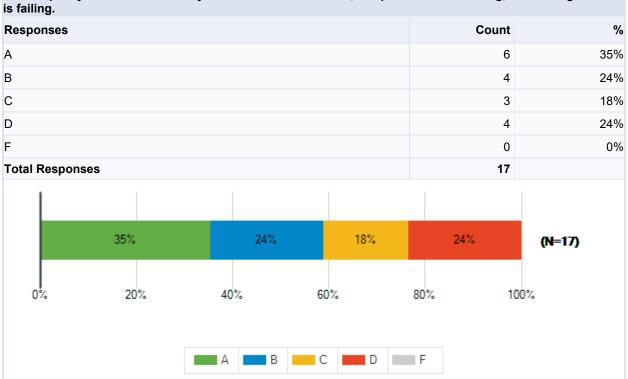
Survey Results

Long Elementary

Lamar Consolidated ISD February 1 - 22, 2023



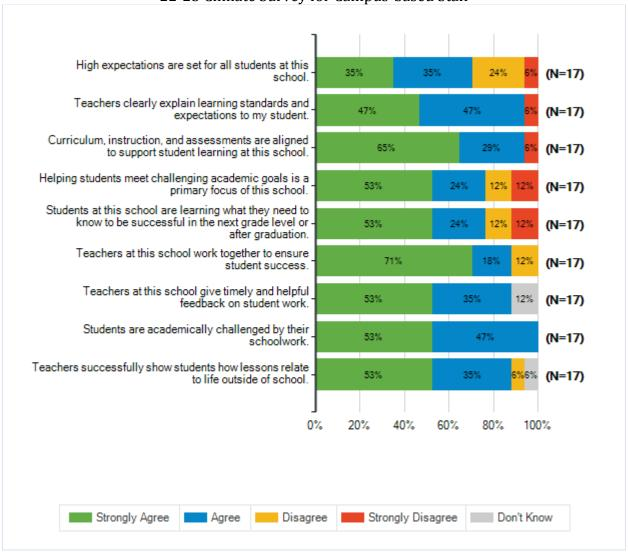
Students receive grades of A, B, C, D or F to report the quality of their work. What grade would you give the overall quality of the education at your school? On this scale, A represents outstanding, C is average and F is failing.



How strongly do you agree or disagree with each of the following statements?

Below are statements about the quality of education your students receive at this school. As you respond, please think about your experiences this school year.

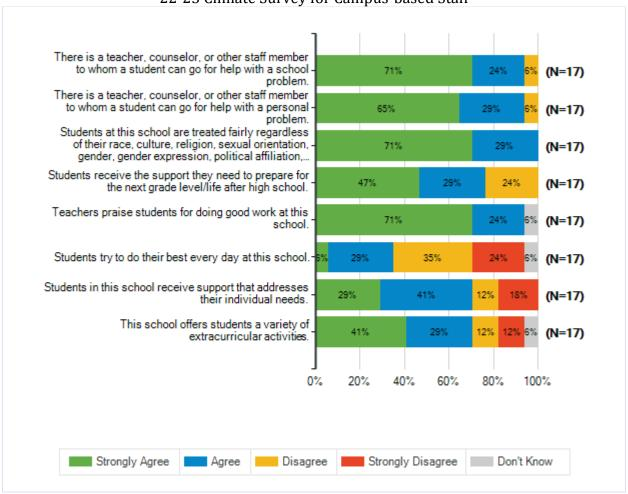
		Strongly Agree	Agree	Disagree	Strongly Disagree	Don't Know	Total Responses
	High expectations are set for	6	6	4	1	0	
(a)	High expectations are set for all students at this school.	35%	35%	24%	6%	0%	17
	Teachers clearly explain	8	8	0	1	0	
(b)	learning standards and expectations to my student.	47%	47%	0%	6%	0%	17
	Curriculum, instruction, and assessments are aligned to	11	5	0	1	0	
(c)	support student learning at this school.	65%	29%	0%	6%	0%	17
	Helping students meet	9	4	2	2	0	
(d)	challenging academic goals is a primary focus of this school.	53%	24%	12%	12%	0%	17
	Students at this school are learning what they need to	9	4	2	2	0	
(e)	know to be successful in the next grade level or after graduation.	53%	24%	12%	12%	0%	17
	Teachers at this school work	12	3	2	0	0	
(f)	together to ensure student success.	71%	18%	12%	0%	0%	17
	Teachers at this school give	9	6	0	0	2	
(g)	timely and helpful feedback on student work.	53%	35%	0%	0%	12%	17
	Students are academically	9	8	0	0	0	
(h)	challenged by their schoolwork.	53%	47%	0%	0%	0%	17
	Teachers successfully show	9	6	1	0	1	
(i)	students how lessons relate to life outside of school.	53%	35%	6%	0%	6%	17



How strongly do you agree or disagree with each of the following statements?

Below are statements about the support students receive at school. As you respond, please think about your experiences this school year.

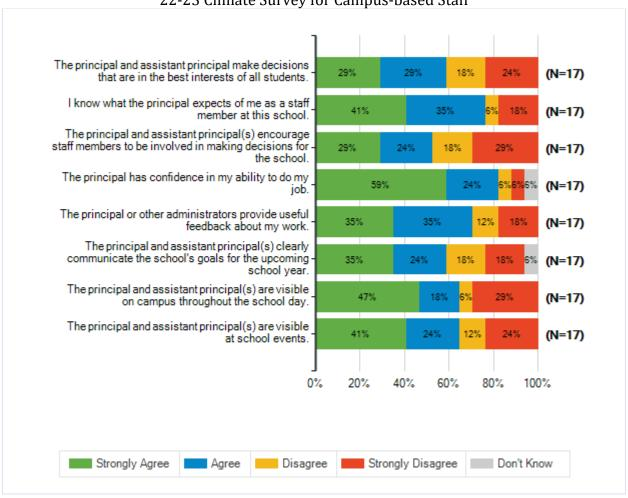
		Strongly Agree	Agree	Disagree	Strongly Disagree	Don't Know	Total Responses
	There is a teacher, counselor, or other staff member to	12	4	1	0	0	
(a)	whom a student can go for help with a school problem.	71%	24%	6%	0%	0%	17
	There is a teacher, counselor, or other staff member to	11	5	1	0	0	
(b)	whom a student can go for help with a personal problem.	65%	29%	6%	0%	0%	17
	Students at this school are treated fairly regardless of their race, culture, religion,	12	5	0	0	0	
(c)	sexual orientation, gender, gender expression, political affiliation, physical appearance or ability.	71%	29%	0%	0%	0%	17
	Students receive the support they need to prepare for the	8	5	4	0	0	
(d)	next grade level/life after high school.	47%	29%	24%	0%	0%	17
	Teachers praise students for	12	4	0	0	1	
(e)	doing good work at this school.	71%	24%	0%	0%	6%	17
	Students try to do their heat	1	5	6	4	1	
(f)	Students try to do their best every day at this school.	6%	29%	35%	24%	6%	17
	Students in this school	5	7	2	3	0	
(g)	receive support that addresses their individual needs.	29%	41%	12%	18%	0%	17
	This school offers students a	7	5	2	2	1	
(h)	variety of extracurricular activities.	41%	29%	12%	12%	6%	17

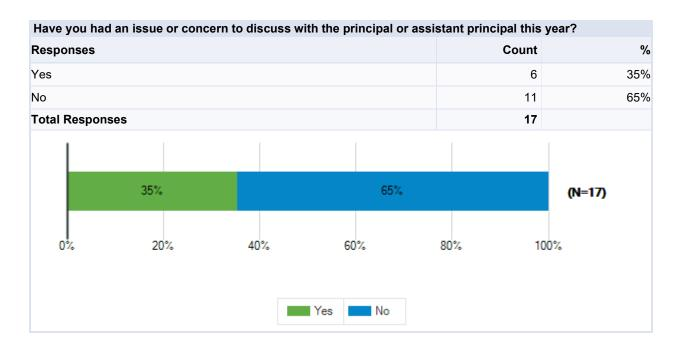


How strongly do you agree or disagree with each of the following statements?

Below are statements related to your school's leadership. As you respond, please think about your experiences this school year.

		Strongly Agree	Agree	Disagree	Strongly Disagree	Don't Know	Total Responses
	The principal and assistant principal make decisions that	5	5	3	4	0	
(a)	are in the best interests of all students.	29%	29%	18%	24%	0%	17
	I know what the principal	7	6	1	3	0	
(b)	expects of me as a staff member at this school.	41%	35%	6%	18%	0%	17
	The principal and assistant principal(s) encourage staff	5	4	3	5	0	
(c)	members to be involved in making decisions for the school.	29%	24%	18%	29%	0%	17
	The principal has confidence	10	4	1	1	1	
(d)	in my ability to do my job.	59%	24%	6%	6%	6%	17
	The principal or other	6	6	2	3	0	
(e)	administrators provide useful feedback about my work.	35%	35%	12%	18%	0%	17
	The principal and assistant principal(s) clearly	6	4	3	3	1	
(f)	communicate the school's goals for the upcoming school year.	35%	24%	18%	18%	6%	17
	The principal and assistant principal(s) are visible on	8	3	1	5	0	
(g)	campus throughout the school day.	47%	18%	6%	29%	0%	17
	The principal and assistant	7	4	2	4	0	
(h)	principal(s) are visible at school events.	41%	24%	12%	24%	0%	17





		Strongly Agree	Agree	Disagree	Strongly Disagree	Don't Know	Total Responses
	ho or sho was available to	5	1	0	0	0	
a)	he or she was available to talk to you.	83%	17%	0%	0%	0%	6
	he or she was courteous	3	2	1	0	0	
o)	and listened to your concerns.	50%	33%	17%	0%	0%	6
	he or she responded to	3	2	1	0	0	
c)	your concerns in a professional manner.	50%	33%	17%	0%	0%	6
	he or she resolved your	2	1	2	1	0	
(t	concerns.	33%	17%	33%	17%	0%	6
	he or she wa	as available t	to talk to you		83%	17%	(N=6)
	he or she was court	eous and lis	concerns.	50%	33%	17%	(N=6)
	he or she respon		concerns in a onal manner.	50%	33%	17%	(N=6)
	he or sh	e resolved yo	our concerns	33%	17% 33%	6 17%	(N=6)
			0%	20%	40% 60%	80% 100%	6

How strongly do you agree or disagree with each of the following statements? Below are statements related to family engagement. As you respond, please think about your experiences this school year. **Strongly** Strongly Total **Agree** Disagree **Don't Know** Disagree **Agree** Responses 7 0 2 1 I regularly communicate with (a) parents about their child's 16 38% 44% 0% 13% 6% academic achievements. 2 2 8 0 4 Parents support me when (b) addressing an academic 16 25% 13% 13% 0% 50% problem with their child. 3 9 0 4 0 Parents support me when (c) addressing a behavior 16 19% 0% 25% 0% 56% problem with their child. 4 8 2 1 Parent input about student (d) learning needs is respected 16 25% 13% 50% 6% 6% and valued at this school. 2 2 4 2 6 Parent input is used to (e) improve instruction at this 16 13% 38% 13% 25% 13% school. I regularly communicate with parents about their 38% 44% (N=16)child's academic achievements. Parents support me when addressing an academic problem 25% 50% (N=16)with their child. Parents support me when addressing a behavior problem 19% (N=16)with their child. Parent input about student learning needs is respected 25% 50% (N=16)and valued at this school. Parent input is used to improve instruction at this 13% 38% 13% (N=16)school.

0%

Disagree

20%

40%

Strongly Disagree

60%

80%

Don't Know

100%

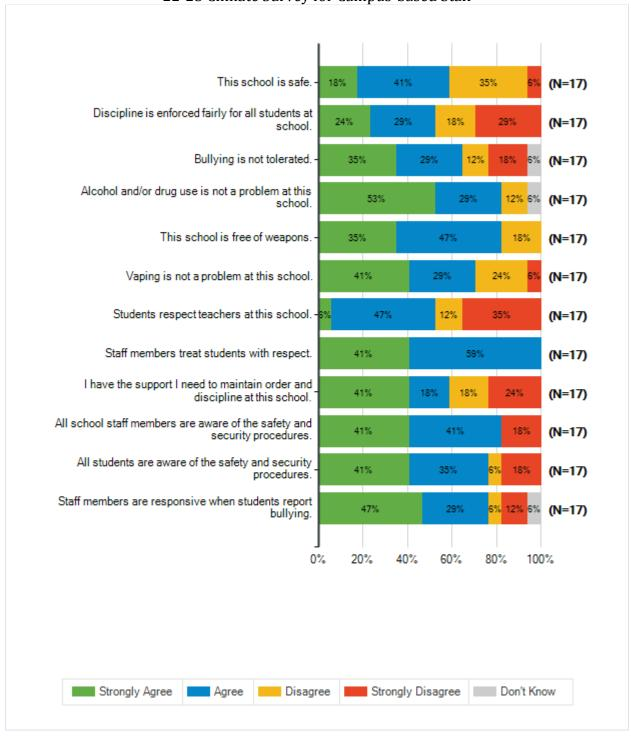
Strongly Agree

Agree

How strongly do you agree or disagree with each of the following statements?

Below are statements related to safety and behavior. As you respond, please think about your experiences this school year.

		Strongly Agree	Agree	Disagree	Strongly Disagree	Don't Know	Total Responses
		3	7	6	1	0	
(a)	This school is safe.	18%	41%	35%	6%	0%	17
	Discipline is enforced fairly for	4	5	3	5	0	
(b)	all students at school.	24%	29%	18%	29%	0%	17
		6	5	2	3	1	
(c)	Bullying is not tolerated.	35%	29%	12%	18%	6%	17
	Alcohol and/or drug use is not	9	5	2	0	1	
(d)	Alcohol and/or drug use is not a problem at this school.	53%	29%	12%	0%	6%	17
	This school is free of	6	8	3	0	0	
(e)	weapons.	35%	47%	18%	0%	0%	17
	Vaping is not a problem at	7	5	4	1	0	
(f)	this school.	41%	29%	24%	6%	0%	17
	Students respect teachers at	1	8	2	6	0	
(g)	this school.	6%	47%	12%	35%	0%	17
	Staff members treat students	7	10	0	0	0	
(h)	with respect.	41%	59%	0%	0%	0%	17
	I have the support I need to	7	3	3	4	0	
(i)	maintain order and discipline at this school.	41%	18%	18%	24%	0%	17
	All school staff members are	7	7	0	3	0	
(j)	aware of the safety and security procedures.	41%	41%	0%	18%	0%	17
	All students are aware of the	7	6	1	3	0	
(k)	safety and security procedures.	41%	35%	6%	18%	0%	17
	Staff members are	8	5	1	2	1	
(I)	responsive when students report bullying.	47%	29%	6%	12%	6%	17

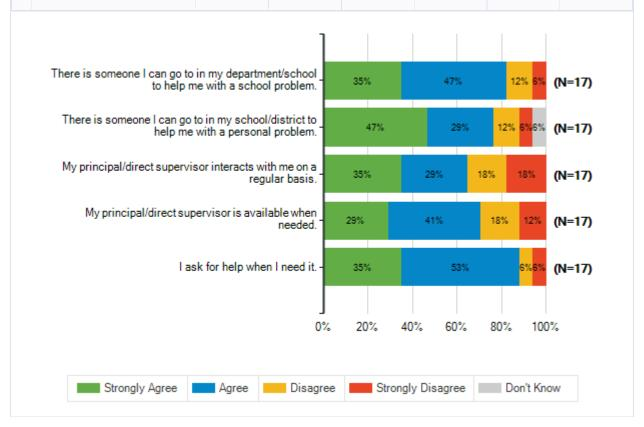


How strongly do you agree or disagree with each of the following statements? Below are statements about how your school operates. As you respond, please think about your experiences this school year. **Strongly** Strongly Total **Agree** Disagree **Don't Know** Disagree **Agree** Responses 6 8 0 3 0 (a) My instructional materials are in good condition. 17 35% 47% 0% 18% 0% 3 I have the materials I need — 5 9 0 0 (b) such as textbooks, computers 17 and visual aids — to 29% 0% 18% 0% 53% effectively teach my classes. 2 3 8 0 (c) My school is kept clean. 17 24% 12% 18% 0% 47% This school is well-3 10 4 0 maintained, with working air (d) conditioning and heat, 17 24% 0% 18% 59% 0% adequate lighting, and wellkept grounds. My instructional materials are in good condition. -35% 47% 18% (N=17)I have the materials I need - such as textbooks. computers and visual aids - to effectively teach my 29% 53% 18% (N=17)My school is kept clean. -24% (N=17)This school is well-maintained, with working air conditioning and heat, adequate lighting, and -(N=17)well-kept grounds. 0% 20% 40% 60% 80% 100% Agree Strongly Agree Disagree Strongly Disagree Don't Know

How strongly do you agree or disagree with each of the following statements? Below are statements related to faculty relations and support. As you respond, please think about your experiences this school year. **Strongly** Strongly Total Agree Disagree **Don't Know** Disagree **Agree** Responses 4 2 2 0 9 Collaboration is encouraged (a) among teachers and staff at 17 53% 24% 12% 12% 0% this school. 3 I feel respected and 6 5 3 0 (b) supported by the principal 17 and other administrators at 35% 18% 18% 0% 29% this school. 8 7 1 1 0 I feel respected and (c) supported by other teachers 17 47% 0% 41% 6% 6% at this school. 6 6 1 0 (d) I enjoy working at this school. 17 35% 35% 24% 6% 0% Collaboration is encouraged among teachers and staff 53% 12% (N=17)at this school. I feel respected and supported by the principal and 35% 18% 18% (N=17)other administrators at this school. I feel respected and supported by other teachers at 47% (N=17)this school. I enjoy working at this school. 35% 35% (N=17)0% 20% 40% 60% 80% 100% Strongly Agree Agree Disagree Strongly Disagree Don't Know

How strongly do you agree or disagree with each of the following statements? Below are additional statements about staff support. As you respond, please think about your experiences this school year. **Strongly** Strongly **Total Agree** Disagree **Don't Know Agree** Disagree Responses 2 0 There is someone I can go to 6 8 1 (a) in my department/school to help me with a school 17 35% 47% 12% 0% 6% problem.

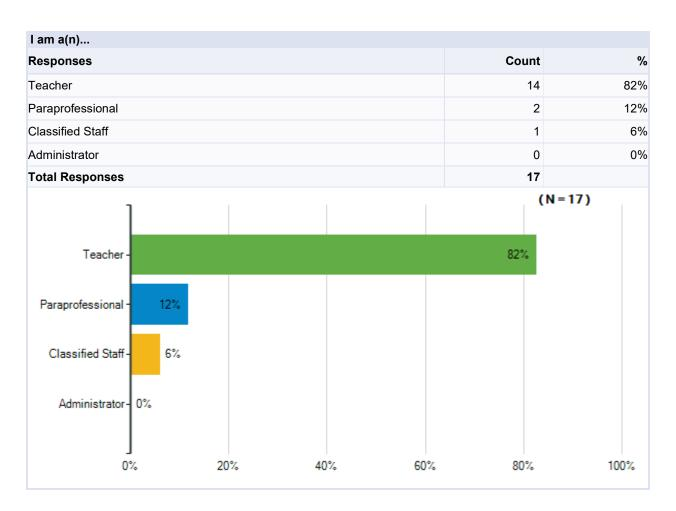




How strongly do you agree or disagree with each of the following statements? Below are additional statements about the professional development you have received throughout your time with Lamar CISD. **Strongly** Strongly Total Agree Disagree **Don't Know** Disagree **Agree** Responses 5 9 2 0 LCISD offers quality (a) professional development 17 12% 29% 53% 6% 0% opportunities. I have been provided with 2 professional development 8 5 1 1 (b) opportunities and/or training to meet the current 17 47% 6% 12% 6% 29% requirements and expectations of my job. 7 0 0 9 1 I feel prepared to meet the 17 needs of my students. 53% 6% 0% 41% 0% 7 0 3 0 I am provided resources to (d) meet the needs of my 17 41% 41% 0% 18% 0% students. LCISD offers quality professional development 29% 53% (N=17)opportunities. I have been provided with professional development opportunities and/or training to meet the current -47% (N=17)requirements and expectations of my job. I feel prepared to meet the needs of my students. -41% 53% (N=17)I am provided resources to meet the needs of my 41% 41% 18% (N=17)students. 0% 20% 40% 60% 80% 100% Strongly Agree Disagree Strongly Disagree Don't Know Agree

Overall Perceptions of Equity Thinking about Lamar CISD, how strongly do you agree or disagree with each of the following statements? Strongly Strongly **Total** Agree Disagree **Don't Know** Agree Disagree Responses 7 2 5 3 0 All students have equitable (a) access and opportunity to 17 29% 12% 41% 18% 0% succeed. 2 2 4 5 4 The district distributes (b) resources equitably to all 17 24% 29% 12% 24% 12% schools in the district. The district equitably 5 7 2 2 1 represents students and (c) families of diverse 17 29% 41% 12% 12% 6% backgrounds. 5 9 2 1 0 (d) The district treats students equitably. 17 29% 53% 12% 6% 0% 3 10 2 1 1 Curriculum materials are 17 culturally diverse. 18% 59% 12% 6% 6% All students have equitable access and opportunity to 29% 41% 18% (N=17)succeed. The district distributes resources equitably to all 24% 12% (N=17)schools in the district. The district equitably represents students and 29% 41% (N=17)families of diverse backgrounds. The district treats students equitably. -29% 53% (N=17)Curriculum materials are culturally diverse. -18% 59% 0% 20% 40% 60% 80% 100% Strongly Agree Agree Disagree Strongly Disagree Don't Know

Culture and Climate Thinking about your school, how strongly do you agree or disagree with each of the following statements? Strongly Strongly Total Agree Disagree **Don't Know** Agree Disagree Responses School leaders and staff at 7 9 0 0 1 (a) my student's school are welcoming to families of all 17 41% 0% 53% 0% 6% cultures. School leaders and staff at 7 9 0 0 1 my student's school are 17 welcoming to families of all 41% 53% 0% 0% 6% economic backgrounds. School leaders and staff at 7 9 0 0 1 my student's school are welcoming to families of all 17 41% 53% 0% 0% 6% races/ethnicities. School leaders and staff at 7 9 0 0 1 my student's school are 17 welcoming to families of all 41% 53% 0% 0% 6% religions. School leaders and staff at 8 8 0 0 1 my student's school are (e) welcoming to families who 17 47% 47% 0% 0% 6% speak languages other than English. School leaders and staff at my student's school are 41% 53% (N=17)welcoming to families of all cultures. School leaders and staff at my student's school are 41% 53% welcoming to families of all economic backgrounds. School leaders and staff at my student's school are 41% welcoming to families of all races/ethnicities. School leaders and staff at my student's school are 41% 53% (N=17)welcoming to families of all religions. School leaders and staff at my student's school are welcoming to families who speak languages other than -47% 47% (N=17)English. 0% 20% 40% 60% 80% 100% Strongly Disagree Strongly Agree Agree Disagree Don't Know

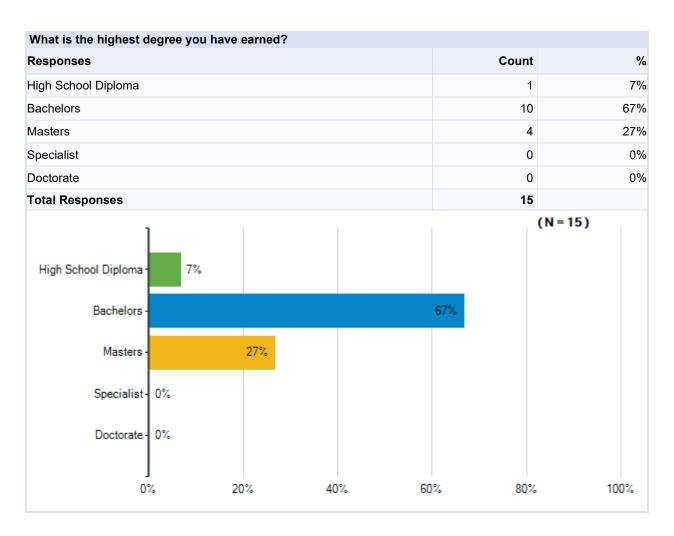


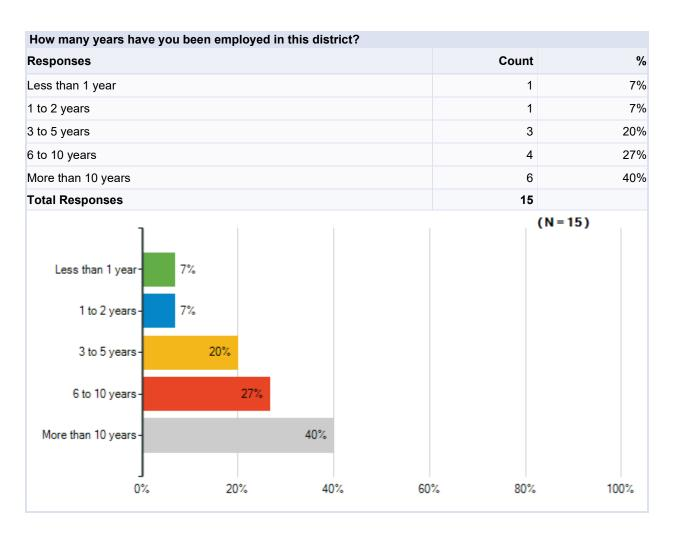
What grade level(s)	ao you teach!			0-	
Responses				Coun	
Pre-Kindergarten				C	0%
Kindergarten				3	30%
Grade 1				3	30%
Grade 2				2	20%
Grade 3				3	30%
Grade 4					40%
Grade 5					40%
Grade 6				(0%
Grade 7				(0%
Grade 8				(0%
Grade 9				C	0%
Grade 10				(0%
Grade 11				(0%
Grade 12				(0%
Total Unique Respon	nses			10)
Total Responses				19	
Pre-Kindergarten - 0 Kindergarten - Grade 1 - Grade 2 - Grade 3 - Grade 4 - Grade 5 - Grade 6 - 0 Grade 7 - 0 Grade 8 - 0 Grade 9 - 0 Grade 10 - 0 Grade 11 - 0	20% % % % % %	30% 30% 30% 40%			(N = 10)
Grade 12 d 0%	20%	% 40)% 60)% 80%	100%

Note: Multiple answers per participant possible. Percentages added may exceed 100 since a participant may select more than one answer for this question.

Responses					Count	9/
Language Arts					5	56%
Mathematics					7	78%
Science					5	56%
Social Studies					3	33%
Foreign Languages					0	0%
Art, Music, Other Performing Arts					0	0%
Special Education					3	33%
English Language Learners					1	11%
Physical Education					0	0%
Career/Vocational					0	0%
Not Applicable					0	0%
Other (Please specify)					0	0%
Total Unique Responses					9	<u> </u>
Total Responses					24	
·					(N	=9)
Language Arts -				56%		
Mathematics -				3078	78%	
Science-				56%	75.0	
Social Studies		33	3%			
Foreign Languages -	0%					
Art, Music, Other Performing Arts -						
Special Education -		33	3%			
English Language Learners -	11%		_			
Physical Education -						
Career/Vocational -						
Not Applicable -						
mot pphotolo						
Other (Please specify) -	0%					

Note: Multiple answers per participant possible. Percentages added may exceed 100 since a participant may select more than one answer for this question.





Asian Native Hawaiian or Pacific Islander Black or African American Multi-Racial Hispanic or Latino White American Indian and Alaska Native Total Responses	0 0 1 0 4 10	0% 0% 7% 0% 27% 67%
Black or African American Multi-Racial Hispanic or Latino White American Indian and Alaska Native	1 0 4 10	7% 0% 27%
Multi-Racial Hispanic or Latino White American Indian and Alaska Native	0 4 10	0% 27%
Hispanic or Latino White American Indian and Alaska Native	4	27%
White American Indian and Alaska Native	10	
American Indian and Alaska Native		67%
	0	
Total Posnonsos	J	0%
Total Nesponses	15	
Asian - 0% Native Hawaiian or Pacific Islander - 0% Black or African American - 7% Multi-Racial - 0% Hispanic or Latino - 27% White - 4	67%	